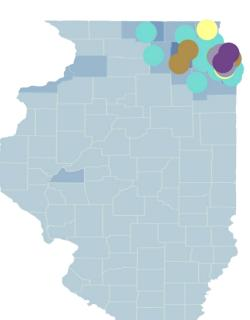
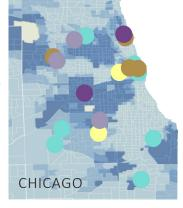
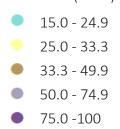
HISPANIC-SERVING COMMUNITY COLLEGES IN ILLINOIS








HSCCs and Emerging HSCCs by Percent Latinx Enrolled (2015)



Percent Latinx Population by County (2010)



Illinois has 14 Hispanic-Serving Community Colleges. These are associate granting institutions where Latinx students represent 25% or more of the total student population. An additional 14 associate granting institutions are emerging HSCCs, where Latinx students represent 15 - 24.9% of the student population.

341,853 108,021 33% 19% 14% Number of Students Number of Latinx Percent of Enrolled Percent of Enrolled Percent Latinx Enrolled Enrolled Enrolled Latina (female) Latino (male) LATINX **BLACK** WHITE ALL STUDENTS* STUDENTS* STUDENTS* **STUDENTS** 20,840 23% 27% 39% TOTAL DEGREES AWARDED TO FEMALES 15% 23% 60% 16% TOTAL DEGREES AWARDED TO MALES 40% 11% 8% 16% 23% TOTAL STEM DEGREES AWARDED 30% 17% 42% 51% TOTAL STEM DEGREES AWARDED TO FEMALES 15% 11% 20% TOTAL STEM DEGREES AWARDED TO MALES 7% 49% 15% 22% Sources: 2015 IPEDS data; 2010 Census Data. This material is based upon work supported by the National Science Foundation under grant

ILLINOIS HSCC AND EMERGING HSCC DEMOGRAPHICS

number 1625918. Any opinions, findings, and conclusions or recommendations expressed in this material are those of the author(s) and do not necessarily reflect the views of the National Science Foundation. Citation: Fox, H. L., Yeo, H. T., Samet, M., Velez, A. L. & Zamani-Gallaher, E. M., (2018, December). Hispanic-serving community colleges in the United States. Champaign, IL: Office of Community College Research and Leadership, University of Illinois at Urbana-Champaign.

OCCRL