UNIVERSITY OF ILLINOIS
AT URBANA-CHAMPAIGN

High School Self-Assessment Webinar Series

Using Labor Market Information to Analyze Programs of Study and Career Clusters





RTTT POS Considerations

RTTT districts are **required** to develop **two programs of study** (POS). The two POS may be within one or two RTTT STEM career cluster area(s). It is **recommended** that:

- Districts select at least two RTTT STEM career cluster areas.
- Districts identify Programs of Study that need to be developed or revised. You may select an established POS and work to make it more rigorous and to improve the quality.
- Districts fully engage with at least two STEM Learning Exchanges (as well as postsecondary, business/industry partners).
- Districts develop as many Programs of Study as they determine are necessary for their students within their identified career cluster areas.
- Districts access the resources of the STEM Learning Exchanges and Pathways Resource Center.

March 1, 2013: Deadline for finalized cluster selections

Presenters

Big Picture: Jason Tyszko

Dep. Chief of Staff

IL Dept. of Commerce and

Economic Opportunity

Subject Matter Expert: Mitch Daniels

Asst. Mgr. Economic Information

& Analysis, IDES



- Improving P-20 education, workforce, and economic development coordination in order to build more effective STEM talent pipelines.
- Provides a strategy to meet the goal of 60 percent of adults attaining a high-quality academic degree or industry recognized credential by 2025.
- Labor market information plays an important role in identifying priority STEM programs for your learners and your community.
- Labor market information is a necessary, but not sufficient component in selecting STEM career clusters and pathways.

Self-Assessment Tool

Self-Assessment Tool Selecting Career Cluster Areas

Instructions: Complete this checklist for each of the tentative career clusters your school/district is/will be considering. Circle the number that best represents your rating on each indicator. Add the columns in the boxes as indicated.

Career Cluster Area:		
	(Career Cluster Area Title Here)	

LABOR MARKET AND EMPLOYER INFORMATION	Not evident			Very evident
The career cluster area has strong employment demand.	1	2	3	4
The career cluster area is critical to the regional or state economy.	1	2	3	4
Local area employers who would be involved in the development of curriculum in the career cluster area are easily accessible.	1	2	3	4
Local area employers have an interest in participating in a partnership to improve the career cluster area.	1	2	3	4

Section Total

STUDENT INTEREST	Not evident			Very evident
Inventories of career interests indicate student interest in the career cluster area.	1	2	3	4
Assessments indicate that interested students will have prerequisite technical skills applicable to the career cluster area.	1	2	3	4
Historical student enrollment data indicate a demand for courses in the career cluster area.	1	2	3	4
Preregistration records indicate demand for course sequences in the career cluster area.	1	2	3	4

Section Total

DISTRICT CAPACITY	Not evident			Very evident
Administrators and policy-makers are familiar with the career cluster area.	1	2	3	4
Administrators and policy-makers support the career cluster area.	1	2	3	4

Objective: Establish a Labor Market Review Process

- Using the Illinois Pathways website
- Understanding your regional economy
- Identifying critical occupations within selected industries
- Locating local employers
- Other useful resources
 - Help Wanted OnLine
 - Assistance: Local Labor Market Economists
- Assembling the data to be useful

- 1. Read background information and download flyers.
- 2. See the framework for each of the Illinois Pathways and related careers/labor market information.
- 3. Connect to STEM Learning Exchanges.
- 4. Learn about grants.
- 5. Ask questions and see answers.
- 6. Subscribe to receive the latest updates.
- 7. View and download resources and research.

Illinois Pathways

http://www.ilpathways.com



Welcome to the Illinois Pathways Initiative!

Illinois Pathways, funded through Race to the Top, is a new and innovative State of Illinois-led STEM education initiative designed to support college and career readiness for all students Supported by a partnership between the State of Illinois' education and economic develops academic and career interests while also supporting new statewide, public-private partnerships known as Learning Exchanges that better coordinate investments, resources and planning for those programs. Access the links above to learn more about Illinois Pathways, career pathways, or the recently announced solicitation for STEM Learning Exchanges

- Illinois Department of Commerce and Economic Opportunity
- Illinois State Board of Education
- · Illinois Community College Board
- · Illinois Board of Higher Education
- · Illinois Student Assistance Commission
- · Illinois Department of Employment Security

WHAT'S NEW

Jan 17, 2013 RFSP STEM Learning Exchange Lead Entity for the Finance Planning Cluster Nov 28, 2012 ISLE Focus Group Materials Available

Nov 1, 2012 Feedback for Illinois Shared Learning

Environment (ISLE) Design

Oct 15, 2012 Illinois Shared Learning Environment (ISLE) Feedback Opportunities Now

Sep 14, 2012 Watch the Illinois Pathways STEM Learning Exchanges Announcement

See all Updates

STAY CONNECTED: | | | | |







Home

About

Illinois Pathways

STEM Learning Exchanges

Grants

FAQs

What's New

Resources







Illinois Pathways



= Courses



= Work-based Learning



Credentials



= Shared Pathways

Also see careers and supply and demand data.

Search All Courses and Credentials

Search for a specific course or credential or list of courses/credentials.



















About This Site

Site Map

Website Policies

Privacy Policy Terms of Use Moderation Policy

Partners

STEM Learning Exchange Information Learning Registry Pre-Alpha Resource Search

Communications Center

Illinois Pathways News

Subscribe to Illinois Pathways News

Facebook Youtube

Twitter

Contact Us

Copyright © 2006 - 2013 Illinois Department of Commerce and Economic Opportunity

IDES and Illinois Pathways Websites

- Key sources of state, regional and local:
 - career clusters > pathways > critical occupations ≈ growing, "in-demand" careers
 - industry and occupational employment projections
 - occupational wage data
 - supply-demand analysis
 - postsecondary training programs
 - links to additional resources.

At <u>www.IDES.Illinois.gov</u> under "Workforce Partners" choose "Labor Market Information" or <u>www.IDES.Illinois.gov/LMI</u>

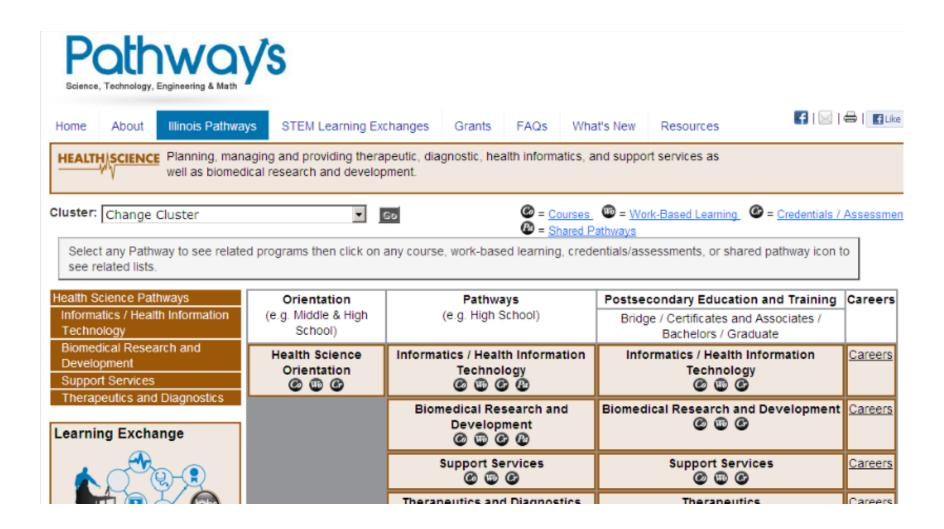
Illinois Pathways Initiative at http://www.ilpathways.com

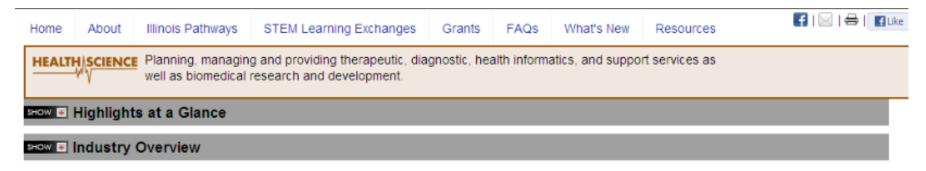
Illinois Pathway Initiative

 Framework that leads to growing careers, related LMI and postsecondary training programs offering them, and the current supply and demand of trained workers.

http://www.ilpathways.com







Occupational Profile

Occupational Profile - shows relevant occupations with current and projected employment levels, average annual openings, and wage and training level descriptors.

Therapeutics

			Employm	ent Change	Average /	Annual Job Openin	igs	Median	Training/
Standard O	ccupational Classification (SOC)	Emp.	2008-201	8		Due To		Annual	Education
Code	Title	2008	Number	Percent	Growth	Replacements	Total	Wage	Level
00-0000	Total, All Occupations	6,333,193	548,419	8.66%	61,304	144,789	206,093		
Therapeut	tic Services								
29-1111	Registered Nurses	110,739	23,033	20.80	2,303	1,935	4,238	\$63,917	Associate or Bachelor's degree
29-2061	Licensed Practical Nurses	24,693	5,003	20.26	500	773	1,273	\$41,851	Postsecondary vocational award
31-1012	Nursing Aides, Orderlies/Attendants	60,488	12,674	20.95	1,267	602	1,869	\$23,893	Postsecondary vocational award
31-1011	Home Health Aides	26,331	12,939	49.14	1,294	262	1,556	\$20,193	Short-term on-the-job training
29-1051	Pharmacists 8	10,249	1,153	11.25	115	227	342	\$107,312	First professional degree

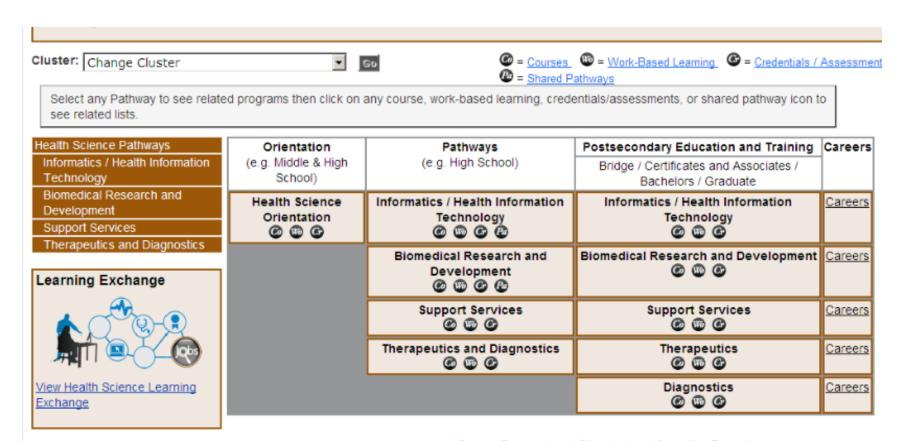
In Illinois, employment of registered nurses is expected to increase much faster than average through 2018. About 4,240 openings are expected annually.

Registered nurses is one of the top 50 fastest growing occupations and one of 10 occupations expected to provide the most job openings each year in Illinois

The table below provides information about the number of workers in this occupation in various regions. It also provides information about the expected growth rate and future job openings. Votes

Registered Nurses (CIS 100179)

Location	Employment	&	Gro	wth	>>>>	Annual openings
			This occupation	All occupations		
Illinois	110,739 Very large	&	20.8%	8.7%	>>>>	4,238 Very High
Bloomington Area	2,028 Very large	&	21.7%	9.0%	>>>>	79 Very High
Champaign Area	2,489 Very large	&	20.9%	8.7%	>>>>	96 Very High
Charleston- Effingham- Centralia Area	2,257 Very large	&	20.2%	3.0%	>>>	85 Very High
Cook County	52,886 Very large	&	19.9%	9.6%	>>>>	1,977 Very High
Decatur Area	1,308 Very large	&	20.0%	6.6%	>>>>	49 Very High
DeKalb- Elgin-Aurora Area	4,640 Very large	&	23.3%	8.9%	>>>>	189 Very High



Supply, Demand, and Other Labor Information Reports

Collection of reports highlighting cluster occupation profiles and Illinois school and program completers and links to related labor market information reports.

HEALTH/SCIENCE Planning, managing and providing therapeutic, diagnostic, health informatics, and support services as well as biomedical research and development.

Market Information reports describe Illinois employment (occupational demand) and related education output (educational supply) for each Cluster/Pathway -

- 1. Baseline Supply and Demand Analysis: Occupations with 500+ Annual Job Openings (PDF 🖭) contains the largest occupations by projected annual openings and includes current output (certificates and degrees) from related education programs
- 2. Baseline Supply Analysis: School Summary Report (PDF 🔁) shows a ranked list by certificate/degree type and size and the number of schools by ranges
- 3. Baseline Supply Analysis: Ranking of Programs and Schools Report (Excel 1) (PDF 1) shows individual schools within the ranked list by credential type and size

Labor Market Information Reports:

Employment Projections - The recommended report on this page for program of study planning is the Industry Sector Employment Projections for the Economic Development Regions (EDRs) to 2018.

Occupational Employment Statistics: Wage Information - See your counties data.

Illinois Employers - Find employers who hire specific occupations locally, regionally, or statewide.

Makeup of the Regional Economy

• Which Industry Super-Sectors / Career Clusters are Critical to the Region/State?

At www.IDES.Illinois.gov under "Workforce Partners" choose "Labor Market Information" or www.IDES.Illinois.gov/LMI;

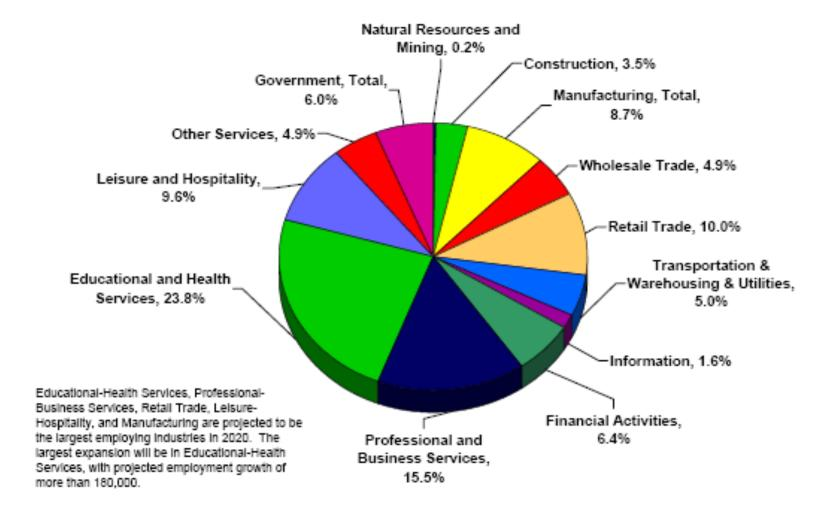
Then choose "Employment Projections".

You can access industry or occupational reports for Local Workforce Areas;

or charts of Economic Development Regions (EDRs) Industry Employment Projections.

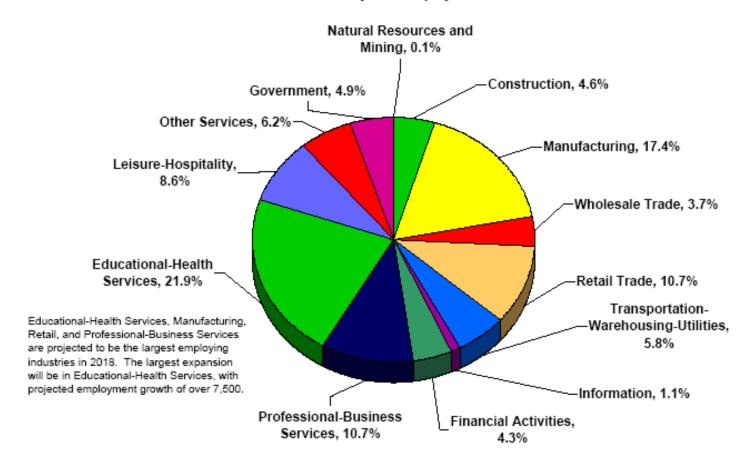
The next two slides compare the concentrations of career cluster employment in the Rockford area to the state.

Percent of Projected Employment 2020



Illinois Department of Employment Security Economic Information and Analysis Division

Percent of Projected Employment 2018



Illinois Department of Employment Security Economic Information and Analysis Division

Makeup of the Regional Economy

• Local Industry Picture

ADAMS COUNTY

	Number of Units	Number of	Wages
Total	1,883	Employed 33,304	(\$1,000s) \$300,619
Total	1,000	00,004	Ψοσο,στο
Private Sector (NAICS)	1,787	29,113	\$262,791
Natural Resources and Mining	21	294	\$3,030
Construction	252	1,231	\$11,046
Manufacturing	95	5,077	\$61,740
Trade, Transportation, and Utilities	484	7,735	\$55,735
Wholesale Trade (42)	136	1,870	\$17,534
Retail Trade (44,45)	279	4,805	\$26,701
Transportation & Warehousing (48,49)	65	953	\$9,620
Utilities (22)	4	107	\$1,879
Information	25	525	\$4,392
Financial Activities	168	2,275	\$22,485
Professional and Business Services	225	2,183	\$23,939
Professional, Scientific & Technical Services	131	661	\$7,619
Management of Companies & Enterprises (55)	5	82	\$2,303
Administrative & Support & Waste Mngmt. (56)	89	1,440	\$14,017
Educational and Health Services	139	5,589	\$64,021
Educational Services (61)	19	511	\$4,070
Health Care & Social Assistance (62)	120	5,078	\$59,951
Leisure and Hospitality	169	2,980	\$9,351

- For a simple quick read on an occupation with references to national information, and related business associations or labor organizations, visit www.IDES.Illinois.gov/careerinfo, the Illinois Career Information System (CIS) or Illinois Pathways Initiative at http://www.ilpathways.com.
- Employment projections that offer state and local occupational growth trends. At www.IDES.Illinois.gov/LMI choose "Employment Projections".
- Occupational Wage Data is available for the State, Metro Areas, Economic Development Regions, Local Workforce Areas, and Counties

At www.IDES.Illinois.gov under "Workforce Partners" choose "Labor Market Information" and then "**Occupational Wages**". Hourly and Annual Wage rates for Entry, Median and Experienced levels.

Identify Local Employers/Partners

Accessing Employer Lists from the Illinois Workforce Info Center

The information contained in the employer search file is from InfoUSA and will give you company name, address, contact information, industry type and the number of employees in the firm. Visit the Illinois Workforce Info Center at https://illinois.virtuallmi.com/



Identify Local Employers/Partners

Contact Information

Vision Logistics Inc

Contact: Gary De Young

Title: President

Telephone: (815) 933-8012

Web Site: VISIONLOGISTICSINC.COM

Address Information

Physical Address: 1199 E 5000N Rd

Bourbonnais, IL 60914-4229

Other Information

Business Description: Trucking
Employee Size Range: 50-99

SIC Code(s): 4213 - Trucking, Except Local

NAICS Code(s): 484230 - Other Specialized Trucking, Long-Distance

Location Type: single location firm

Sector Entity: Private
Employer's Last Update: 12/2011

Other Resources

Help Wanted OnLine (HWOL):

The Conference Board Help Wanted OnLine® Data Series (HWOL) captures job postings from over 16,000 Internet job boards.

At <u>www.IDES.Illinois.gov/LMI</u>; choose "Help Wanted OnLine (HWOL) Reports". You can access tables of most frequent online job ads and employers for EDRs. Contact your IDES Local Labor Market Economist (LME) for customized reports.

Economic Development Region #9 – Southwestern Illinois / Alton-Belleville Area

Job Opportunties by Major Occupational Group		
об Оррогиниез ву мајог Оссирацонаг Чтоир	Job Ads	
Sales and Related Occupations	758	
Healthcare Practitioners and Technical Occupations	498	
Computer and Mathematical Occupations	439	
Office and Administrative Support Occupations	394	
Food Preparation and Serving Related Occupations	327	
Transportation and Material Moving Occupations	279	
Management Occupations	254	
Business and Financial Operations Occupations	162	
Installation, Maintenance, and Repair Occupations	154	
Architecture and Engineering Occupations	128	
Production Occupations	113	
Personal Care and Service Occupations	107	
Healthcare Support Occupations	87	
Education, Training, and Library Occupations	80	
Arts, Design, Entertainment, Sports, and Media Occupations	68	
Community and Social Services Occupations	51	
Building and Grounds Cleaning and Maintenance Occupations		
Construction and Extraction Occupations	43	
Protective Service Occupations	26	

Top 20 Employers with Online Job Ad Openings	Online Job Ads
AT&T	55
Community Health Systems	50
Bankers Life and Casualty Company	45
Pizza Hut	44
Lowe's	36
St. Elizabeth's Hospital	35
AT&T Retail	34
Gateway Regional Medical Center	32
Home Depot	29
H&R Block	29
CVS Caremark Stores	26
Regions Financial	25
General Dynamics	25
Southern Illinois University Edwardsville	24
HSHS Medical Group	22
U.S. Bank	21
Toys"R"Us/Babies"R"Us	21
Ameren	20

Assembling the Data to be Useful

That a template mig	ght look like:
<u>Area</u>	
Career Cluster: Industry Employment S	hare of Regional Economy is% compared to State at%
Career Pathway: Em	ployment Share of Area Wages% of total
Career Program of S	study:
* Critical Occupations	Employment /Growth/AAJO
Median Annual Wages\$ * Critical Occupations	 Employment /Growth/AAJO
Median Annual Wages _\$	3
	al Employers: (with recent online job ads)

Assembling the Data to be Useful

What a template might look like: Kane-DeKalb-Kendall Counties Area

Career Cluster: <u>Manufacturing</u> (based upon input from local leaders)
Industry Employment Share of Regional Economy is <u>8.3%</u> compared to State at <u>8.7%</u>

Career Pathway: <u>Automation</u>
Number of firms <u>1,185</u> Employment <u>38,337</u> Share of Area Wages <u>26.2%</u> of total

Career Program of Study: <u>Maintenance Installation & Repair</u>

* Critical Occupations: <u>General Maintenance & Repair Workers</u>
Employment /Growth/AAJO <u>2,532 / 7.1% / 57</u> Median Annual Wages <u>\$39,952</u>

* Critical Occupations: <u>Industrial Machinery Mechanics</u> Employment /Growth/AAJO _484 / 10.5% / 12 Median Annual Wages _\$48,004

Partners/Large Local Employers: (with recent online job ads)

<u>Caterpillar, Inc. [Montgomery] (48)</u>

<u>Bison Gear and Engineering [St. Charles] (17)</u>

<u>Elgin Industries [South Elgin] (15)</u>

Need Assistance? Local Labor Market Economists

Tom Austin

3134 11th Street Rockford, IL 61109 (815) 395-6680 Tom.Austin@Illinois.gov

Dennis Hoffman

333 Potomac Blvd., Suite G Mt. Vernon, IL 62864 (618) 242-7879 Dennis.Hoffman@Illinois.gov

Norman Kelewitz

260 East Indian Trail Rd. Aurora, IL 60505 (630) 844-8455 Ext. 276 Norman.Kelewitz@Illinois.gov

Vicki Niederhofer

4519 W. Main Street Belleville, IL 62223 (618) 277-5678 x390 <u>Vicki.Niederhofer@Illinois.gov</u>

Ron Payne

850 East Madison, 3rd Floor Springfield, IL 62702 (217) 557-1869 Ron.Payne@Illinois.gov

Questions and Answers

Mitch Daniels

(217) 785-9047

Mitch.Daniels@Illinois.gov

www.IDES.Illinois.gov

UNIVERSITY OF ILLINOIS

AT URBANA-CHAMPAIGN

Thank you for your participation.





illinois.edu